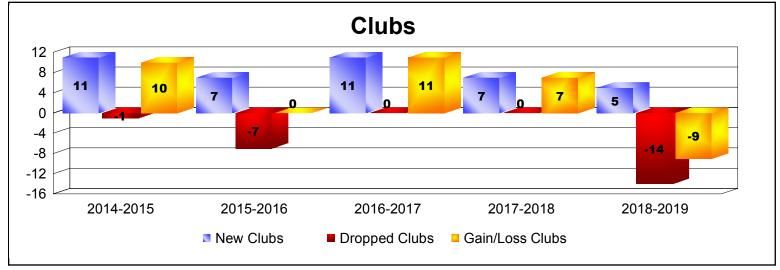
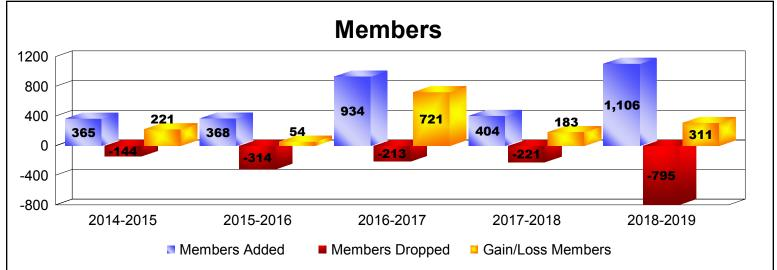
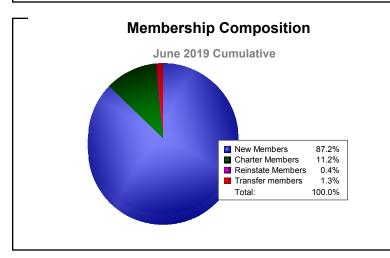
District 316 H

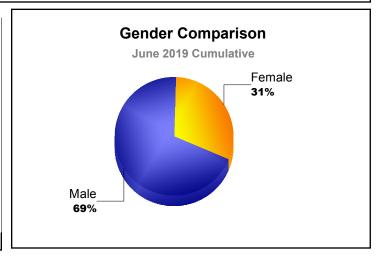
As of June 2019 Cumulative

Year	New Clubs	Dropped Clubs	Gain/ Loss Clubs	New Members	Charter Members	Reinstate Members	Transfer Members	Total Member Added	Total Members Dropped	Gain/ Loss Members
2014-2015	11	-1	10	135	221	4	5	365	-144	221
2015-2016	7	-7	0	153	192	22	1	368	-314	54
2016-2017	11	0	11	488	369	47	30	934	-213	721
2017-2018	7	0	7	242	142	10	10	404	-221	183
2018-2019	5	-14	-9	964	124	4	14	1106	-795	311
Average	8	-4	4	396	210	17	12	635	-337	298









MBR0065 Page 1 of 1 10/3/2019 3:10:45PM